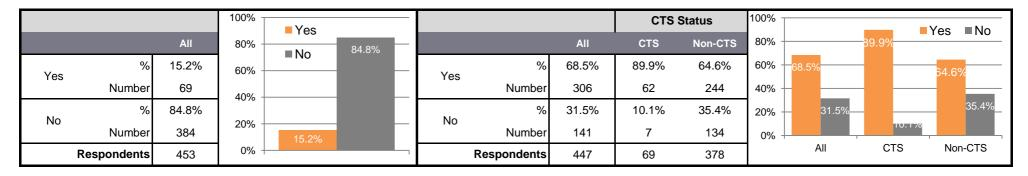
## Q: Are you getting any Council Tax Support?

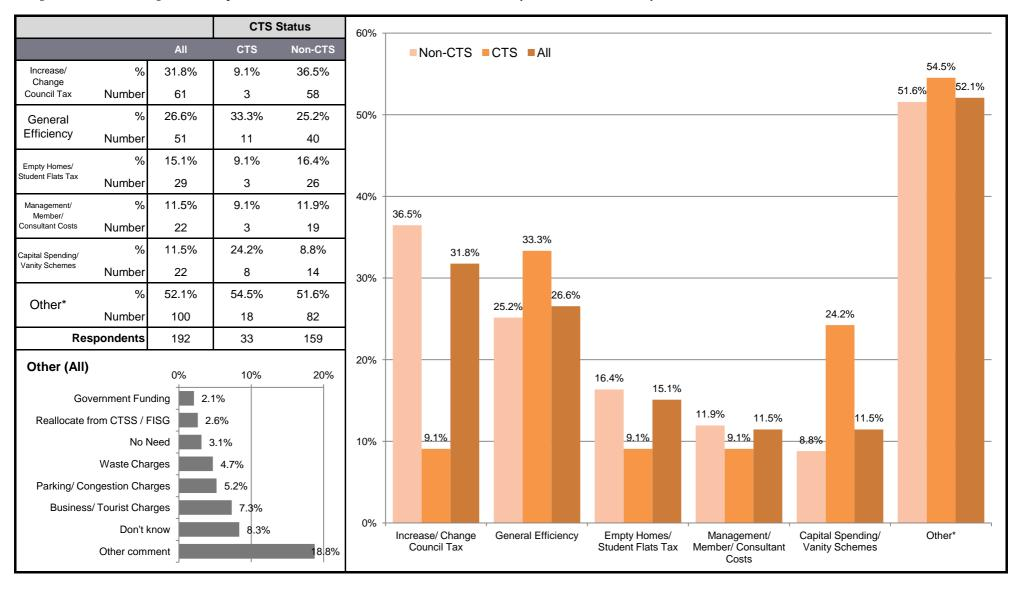
### Q: Do you support increasing the help available to those who receive CTS?



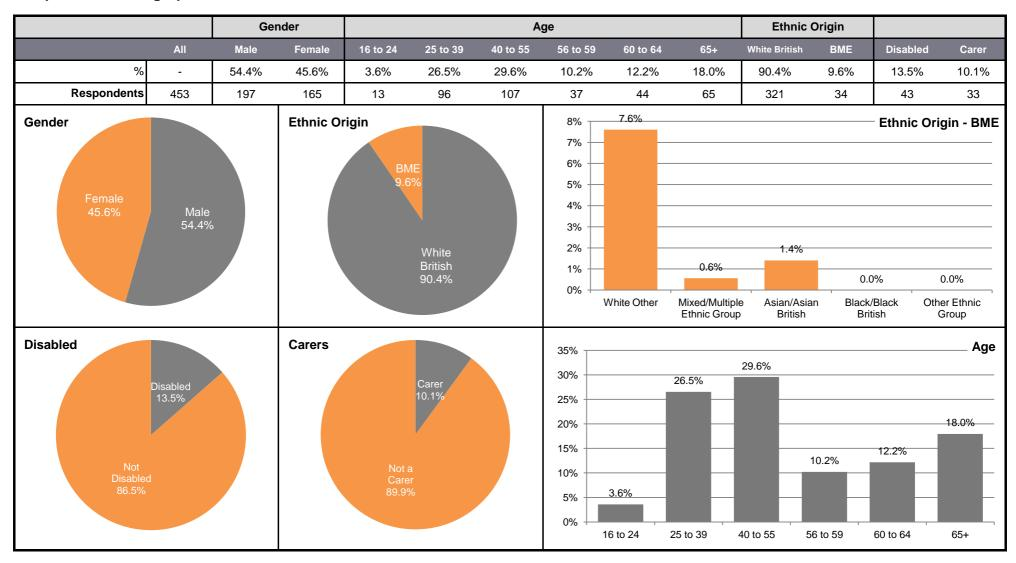
## Q: [Yes to increase] What % increase would you like to see?

			CTS	Status	■5% In	crease	■10% Increase	■15% lı	ncrease 20% Incre	ease 25% Increase 30% Increase		
		All	CTS	Non-CTS	100%	-				20,0 3000		
5%	%	14.9%	5.7%	17.2%								
Increase	Number	39	3	36	90%		34.0%		32.1%	34.4%		
10%	%	15.3%	20.7%	13.9%	80%		5675			3.1.70		
Increase	Number	40	11	29	70%		2 40/		3.8%			
15% Increase	%	15.6%	24.5%	13.4%	60%	_	3.4%		13.2%	3.4%		
	Number	41	13	28	50%	_	16.8%			17.7%		
20%	%	16.8%	13.2%	17.7%	40%				04.50/			
Increase	Number	44	7	37			15.6%		24.5%	13.4%		
25%	%	3.4%	3.8%	3.4%	30%		15.3%			13.9%		
Increase	Number	9	2	7	20%		10.070		20.7%			
30%	%	34.0%	32.1%	34.4%	10%		14.9%			17.2%		
Increase	Number	89	17	72	0%			1	5.7%			
Respondents		262	53	209			All		CTS	Non-CTS		

### Q: [Yes to increase] How do you think the council should fund this? (Free Text Answer)



### **Respondent Demographics**



# **Respondent Demographics (Cont.)**

									Ward								
		All	Acomb	Bisl	hopthorpe	Cliftor	n C	opmanthorpe		Dringh	ouses & V	/oodthorp	ре	Fishergate	e Fu	ılford & H	leslington
	%	-	3.1%		1.8%	7.5%	1	1.5%			5.1%			6.2%		2.9	%
Resp	ondents	453	14		8	34		7			23			28		13	3
		Guildhall	Haxby 8	k Wigginton	Heworth	Hew	orth Withou	ıt Holg	ate H	lull Road	Hui	ntington &	& New E	arswick		Mickle	gate
	%	10.4%	3	3.5%	7.5%		2.2%	6.6	%	2.9%		6	.2%			11.5	5%
Resp	ondents	47		16	34		10	30	)	13			28			52	2
		Osk	aldwick & De	erwent	Rawo	liffe & Clifte	on Without	R	ıral West	York	Strensall	West	field	Wheldrake		Unknow	n Ward
	%		2.6%			6.0%	1		2.4%		2.9%	3	.8%	1.8%		1.8	%
Respondents		12	12			27		11	11		17		8		8		
											52						
		24			47		24				52						
		34		28	47		34	30		28	52		27				
		34	23	28	47	16	34	30		28	52		27			17	
- 14	8	34	_	28	13	16		30	13	28	52	12	27	11	13	17	8